

Sweet

SOHO - Small Office Home Office



WORKING FROM HOME? HERE IS HOW TO SET UP YOUR WORKSPACE

WORKSPACE

Set up a designated space with officequality furniture. Your desk should be at an appropriate height and sturdy enough to support the weight of all your equipment. Lighting should be bright, but not blinding.

FIND A GOOD CHAIR

Every part of the chair should be adjustable. Make sure the lumbar support, elbow rests and seat height can adapt to you and the way you move throughout the day. Use a footrest or something to elevate your feet if they do not comfortably reach the floor.

LAPTOPS ARE NOT DESIGNED FOR PROLONGED USEE

Laptops are not posture-friendly. If you must use one, get a separate mouse and keyboard positioned at elbow height, as well as a wrist rest. Raise your laptop or monitor so that the screen is at eye level.

LISTEN TO YOUR BODY

New pressure points can help you pinpoint tweaks you need to make. If your neck hurts, make sure to raise your monitor's height and use a headset or speaker to maintain a neutral neck posture when you are on the phone.


MENTAL HEALTH

Stay connected and keep in touch with your colleagues. Avoid overworking that could lead to a burnout by taking short breaks as you would at the office. A little stroll to the printer or a chat with a co-worker gives you the chance to change positions, which will not happen at home.

GOING TO WORK

Take a walk. Go for a bike ride. Meditate. Find an activity that will help you transition from work to family life.





FEATURES OF SWEET

- 1. Proudly manufactured in Canada
- 2. Easy to assemble
- 3. Levelers adjust by up to 1 inch
- 4. Limited lifetime warranty
- 5. Commercial grade:
 - Made with commercial grade 1-inch laminate panels made using state-of-the-art technology (TFL) that thermally fuses the paper on both sides
- 1.5 mm edge
- BIFMA-certified hardware (BIFMA is a professional association that develops standards of comfort, safety, ergonomics and sustainability for commercial and institutional furniture manufacturers)
- GREENGUARD-certified



SWEET UF

Need an elegant, minimalist desk designed for your home. Meet Sweet, Logiflex's collection of comfortable, practical desks with clean modern lines. To make your home office functional and ergonomic, personalize it with efficient accessories that will improve your productivity and keep you connected.

FEATURES

AVAILABLE SURFACE

1"	Depth	Width	Price
- 1" work surface			
 Square metal leg with levelers 	24"	48"	\$695
levelers			
- Pedetal with 1 pigeon hole,	24"	54"	\$695
1 utility drawer and 1 file drawer	24"	60"	\$695



WALL HUTCHE

- Open wall unit
- 5/8" laminate
- Wall mounted with aluminum Z-Bar

AVAILABLE METAL LEG COLORS



Satin Nickel



SWEET BB

Tailor your work environment to your needs with this combination table-bookcase.

FEATURES

AVAILABLE SURFACE

- 1" thick w available - 2 angled with level - 12"D x 24 bookcase and 1 adj shelf bene

	Depth	Width	Price
1" thick work surface, available in 5 sizes	24"	36"	\$695
2 angled metal legs with levelers	24"	42"	\$695
12"D x 24"W x 44"H bookcase with 1 fixed shelf	24"	48"	\$695
and 1 adjustable-height shelf beneath the work surface, with levelers	24"	54"	\$695
Surrace, with levelers	24"	60"	\$695

26 COLORS AVAILABLE



AND 20 MORE COLORS (SEE THE COLORS & FINISHES GUIDE)

AVAILABLE METAL LEG COLORS



Black

Satin Nickel



SWEET T

Low on space? The Sweet table blends seamlessly into modern decors.

FEATURES

AVAILABLE SURFACE

- 1" thick work surface, available in 5 sizes
- 4 angled metal legs with levelers

20	Depth	Width	Price
ce,	24"	36"	\$395
3	24"	42"	\$395
	24"	48"	\$395
	24"	54"	\$395
	24"	60"	\$395

AVAILABLE METAL LEG COLORS




Satin Nickel



CYRUS CHAIR

Say goodbye to the uncomfortable kitchen chair. This ergonomic chair is where it's at.



ELEVATION BAS

Elevation is a height ajustable work surface. Equipped with an electrical control panel, it can be raised or lowered between seated and standing positions in a matter of seconds. Elevation allows the users to assume the posture they prefer. The result? A healthier, more productive work environment.

FEATURES

AVAILABLE SURFACE


	Depth	Width	Price
- 1" thick laminate top			
- 2 section metal leg	30"	56"	\$1 294
- Control panel with LED			
display	30"	60"	\$1 309
 Height: programmable to 2 pagitize from 27" to 47" 			
3 positions from 27" to 47"	00"	C A ¹¹	01.004
 Maximum load on frame: 220 lbs 	30"	64"	\$1 324
- 1 motor, two stage system	30"	68"	61.000
- Metal legs with matching	30	08	\$1 338
levelers			
	30″	72″	\$1 354

AVAILABLE METAL LEG COLORS



The digital display control panel offers three programmable memory settings.

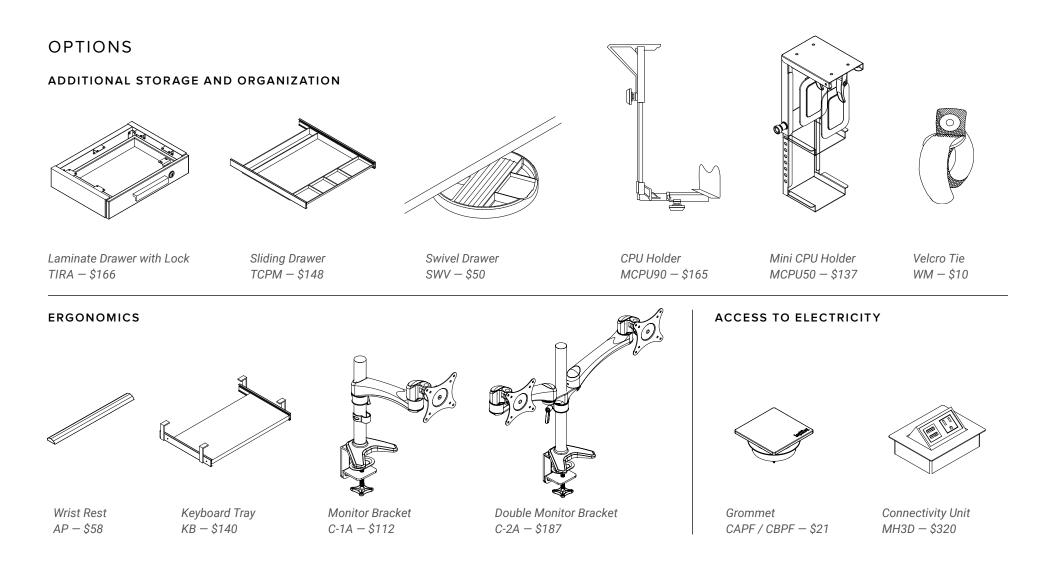








Consult the price list to learn about the options and dimensions offered for Sweet.



As our product line is constantly evolving and expanding, we recommand that you visit logiflex.ca for updates. En raison de l'évolution constante des lignes de produits, Logiflex vous encourage à consulter les mises à jour au logiflex.ca.

O O I I C X 1235 St-Roch N., Sherbrooke QC J1N 0H2 Canada T : 1.877.864.9323 | F : 1.800.474.7830 | logiflex.ca

July 2020